





CHLOE Carlo Colombo, 2017

DESCRIPTION

Typology Night complements

Outer structure Aluminium covered in hide (external) and painted (inner)

Inner structure Panel of wooden particles faced melamine

Top Panel of wooden particles or medium-density fibre panel in veneer or marble

Drawer front Panel of wooden particles in veneer

Drawer structure panel of wooden particles faced melamine

Edge Veneer on visible edges and melamine decorative paper on the other sides

DIMENSIONS

Left. Two drawers




560 22"



500 19 3/4" 470 18 1/2"

Right. Two drawers

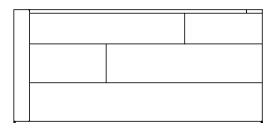


560 22"




500 19 3/4" 470 18 1/2"

Four drawers



1600 63" 730 28 3/4"



550 213/4"